Countdown Time	Stopwatch Time	R/C Signals and Actions	Flags Displayed / Sounds
00:16:00	00:00:00	Notice of intent to begin sequence Four Horn blasts	4 x
00:15:00	00:01:00	Warning – Class C Raise Class C flag One Horn blast	
00:14:00	00:02:00	Preparatory – Class C Raise Preparatory Flag One Horn Blast	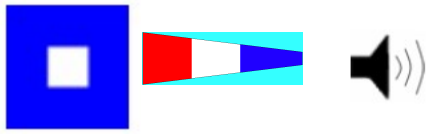
00:11:00	00:05:00	One Minute – Class C Drop Preparatory Flag One Horn blast	
00:10:00	00:06:00	Start: Class C Warning-Class B	
00:09:00	00:07:00	Preparatory – Class B Raise Preparatory Flag One Horn Blast	
00:06:00	00:10:00	One Minute – Class B Drop Preparatory Flag One Horn blast	
00:05:00	00:11:00	Start: Class B Warning-Class A	
00:04:00	00:12:00	Preparatory – Class A Raise Preparatory Flag One Horn Blast	
00:01:00	00:15:00	One Minute – Class A Drop Preparatory Flag One Horn blast	
00:00:00	00:16:00	Start: Class A	

On Station

After they are anchored and securely on station, the committee will raise code flag “R” indicating that they are in place



Postpone Race

The committee will indicate that a race has been postponed by flying the Answering Pennant “AP” Flag with Two Sounds. When ready, the Race Committee will lower the “AP” Flag with One Sound and restart the starting sequence at the warning signal (five minutes).



Cancel Race or Abandon Race

The committee will indicate that a race has been cancelled by making five horn blasts, hoisting Flag “N” and dropping the Flag “R”.
The committee will fly hoist Flag “N”with Five Sounds to signify that a race in progress has been abandoned.

Over Early 1 boat

If one boat is over early, display Flag “X”, sound the horn once and call out her sail number. When the boat has returned and re-crossed the line, call the sail number and “clear”.



General Recall

If you are unable to identify all the boats that are over early, display the “First Repeat Flag”, sound the horn twice and thereby signal a general recall.



Shorten Course
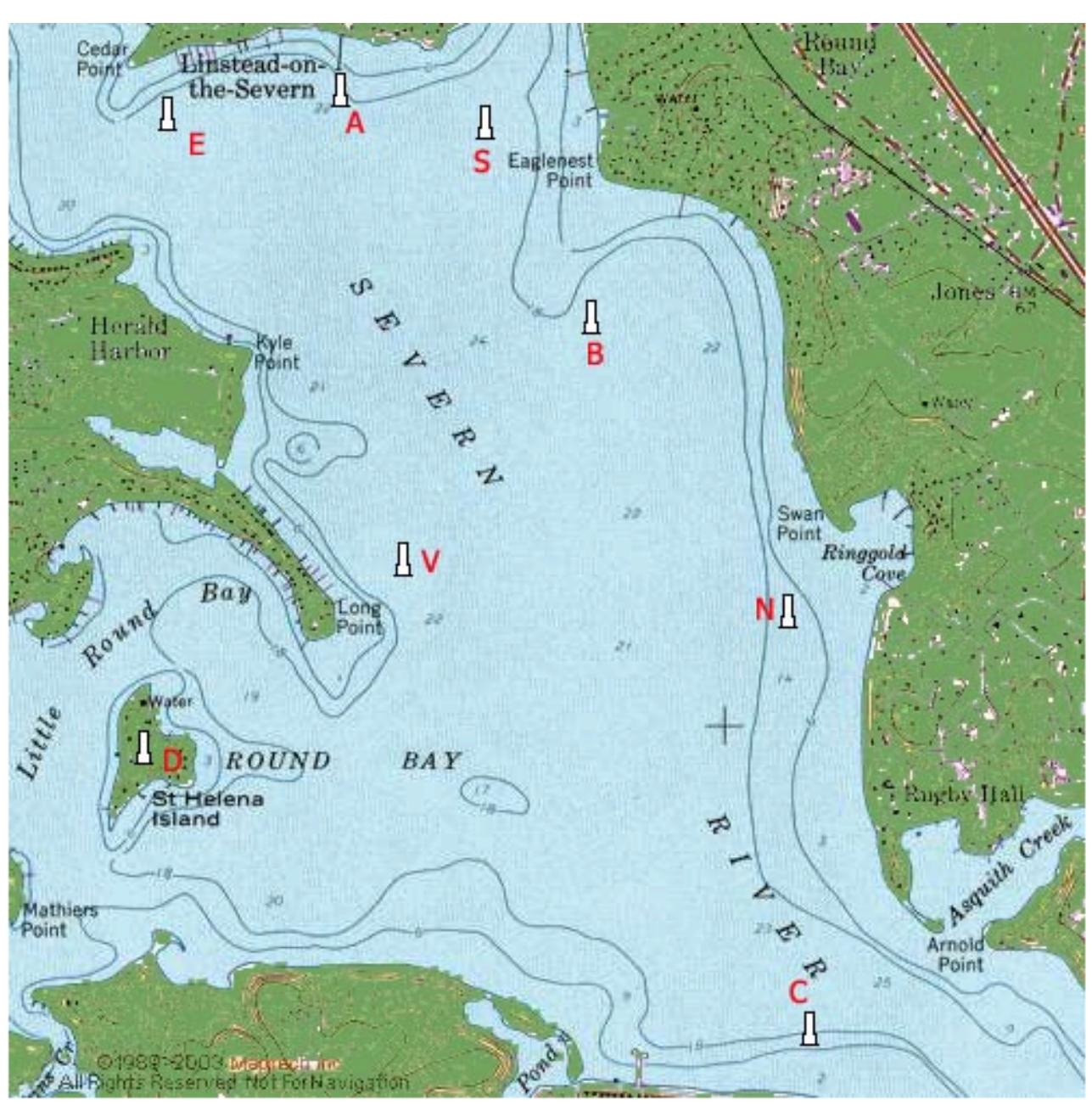
The course may be shortened by displaying the “S” Flag with One Sound, then hailing “over” to each boat as it crosses the line.